

∩ paver-shield<sup>™</sup>

Ignite Your Nights. Modern Flames, Timeless Moments.

# HARMONY FIRE PIT

Rekindle your outdoor living space with the Harmony, a fire pit that offers a simple, timeless appeal for every type of gathering. The style, structure and design can be customized to uniquely meet your outdoor living needs, style and design preferences.





# One fire pit, use with wood or gas. Eleven burner options, six color choices. Use the following page to choose your Harmony combination.

BASE (BOTTOM)	ТОР	HEIGHT	LBS/PALLET
38"x 38"	42½" x 42½"	18"	300

#### **FEATURES:**

- Comes fully assembled
- Compatible with 11 burner styles listed below
- Compatible with any manufacturers burner suspension mount with minimum 291/2" cut out
- Stocked 2-tone color options are a Premium value
- Other 2-tone color combinations available at a Deluxe value



HARMONY | RAVEN/SLATE





CHOCOLATE

RAVEN



SLATE

HARMONY | RAVEN



SLATE/ARCTIC



RAVEN/SLATE

ARCTIC







RAVEN







SLATE/ARCTIC



RAVEN/SLATE



BLACK STEEL STAINLESS STEEL \*LID INCLUDED \*LID INCLUDED



26" LUME MS2 26" LUME MS2SR



WITH SEAR

29" PRO SERIES ROUND DROP-IN MT GAS \*MUST ORDER GAS SPECIFIC



29" PRO SERIES ROUND DROP-IN TPSI GAS \*MUST ORDER GAS SPECIFIC



29" PRO SERIES ROUND DROP-IN AWS GAS \*MUST ORDER GAS SPECIFIC



29" ROUND DROP-IN MT GAS DROP-IN TPSI GAS







29" ROUND DROP-IN AWS GAS

TFS BURNER W/ REMOTE GAS \*MUST ORDER GAS SPECIFIC \*MUST ORDER GAS SPECIFIC



#### LUME SURROUND

In a class of its own, the LUME Surround encases a smoke-less, wood burning fire pit insert within a large, rounded GFRC bowl, creating a rustic yet modern aesthetic reminiscent of the Olympic flame. For purists who prefer the crackle and smell of logs burning, but appreciate a uniquely sleek look, this gasless fire pit is available in four fabulous colors. As its name suggests, friends and family will surround this focal point in your outdoor space. Strike a match. Let the games begin.


DIAMETER	HEIGHT	LBS/PALLET
42"	18"	250

#### FEATURES:

Smoke-less Insert

- Base Width: 20" W
- Interior Diameter: 231/2" W
- WOOD BURNING ONLY





COLORS

RAVEN

SLATE



# SANCTUARY 2

DIAMETER HEIGHT LBS/PALLET 39" 18" 327

- FEATURES:
  Ignition Systems: MT, TPSI or AWS
  Choose between Natural Gas (NG) and Propane (LP)
  75,000 BTUs



\*MUST ORDER GAS SPECIFIC

10 ROUND MT GAS

**BURNER OPTIONS** 











se • :


ROUND TPSI GAS




ROUND AWS GAS \*MUST ORDER GAS SPECIFIC









#### SLATE

# **SANCTUARY 3**



#### FEATURES:

- Ignition Systems: MT, TPSI or AWS
  Choose between Natural Gas (NG) and Propane (LP)
- 75,000 BTUs





SANCTUARY 1 | RAVEN

# SANCTUARY 1-76

LENGTH WIDTH HEIGHT LBS/PALLET 76" 38" 16" 440

#### FEATURES:

- Ignition Systems: MT, TPSI or AWS
  Choose between Natural Gas (NG) and Propane (LP)
- 125,000 BTUs

# SANCTUARY 1

LENGTH WIDTH HEIGHT LBS/PALLET


56" 38" 16" 375

#### FEATURES:

- Ignition Systems: MT, TPSI or AWS
  Choose between Natural Gas (NG) and Propane (LP)
  125,000 BTUs







CHOCOLATE

RAVEN

SLATE

#### **ENCORE FIRE PIT**

Celebrate every season year after year with the Encore Fire Pit! Anywhere you install it, the Encore will quickly become the favorite place for your family and friends to gather. Choosing your package is easy. Start by selecting your burn type (Smoke-less Wood or Gas), then select from our various options.



BASE HEIGHT LBS/PALLET TOP

WITHOUT TOP 18" 40" x 40" 44" x 44" 400 WITH TOP 19½"

BURNER OPTIONS





\*LID INCLUDED

LUME SMOKE-LESS STAINLESS STEEL \*I ID INCLUDED



SQUARE DROP-IN



STACKED STONE



SQUARE DROP-IN TPSI GAS GAS W/ REMOTE

COLO

**BISCOTTI TAN** 

\*MUST ORDER GAS SPECIFIC





BLACK STEEL

NY BLUESTONE



MT GAS

smart alternative to block and stone masonry. Reinforced concrete panels and an easy installation process make constructing outdoor living spaces

quick and affordable. This technology enables you to choose the texture, profile and color palette to fit the natural landscape of any backyard or outdoor setting. Reduce material waste and environmental impact, while delivering the highest quality vertical masonry structures.

Vertical Panel Technology is the

**OVATION FIRE PIT** 

Every season is the season for the Ovation. Easily installed, the Ovation can create warmth and ambiance at your home tonight! Choosing your package is easy. Start by selecting your burn type (Smoke-less Wood or Gas), then select from our various options.



BASE HEIGHT LBS/PALLET TOP

- WITHOUT TOP 18" 40" 44" DIAMETER DIAMETER WITH TOP 19½"
- 345



LUME SMOKE-LESS

STAINLESS STEEL

\*I ID INCI UDED







ROUND DROP-IN ROUND DROP-IN TFS GAS W/ REMOTE TPSI GAS \*MUST ORDER GAS SPECIFIC

EXTURES

**DDING** 







LEDGE STONE



BROWN

• Vent kit included with all ignition systems. Control panel included. Brass options available. Control panel included

\*Barn Wood texture available in Rustic Brown (color shown in texture swatch) and Weathered Wood colors. Stone textures

available in Biscotti Tan, Mountain Slate and NY Bluestone colors.

' Includes NG to LP Conversion (does not include TFS)

MOUNTAIN SLATE

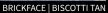
· Lava Rock supplied is minimum quantity needed. Must add additional or glass for finish

7



#### **TRIUMPH FIRE PIT**

LENGTH	WIDTH	HEIGHT	TOP HEIGHT	LBS/PALLET	INCLUDES: ■ 4 GFRC Wall Panels
62½"	40"	24"	11/4"	750	4 GFRC Corner Pieces
BRICKFACE		STACKED	STONE		<ul> <li>44" x 66" Granite Top</li> <li>1 NPS 14" x 20" Access Door w/ Vents</li> <li>1 Paver Vent 4LNTS</li> <li>1 TPSI-LPK #35</li> <li>1 FG-32LPHRK Propane Regulator &amp; H</li> <li>1 LOF-36HTPSI-N (12" x 36" linear bur</li> <li>Lava Rocks</li> </ul>
					GRANITE TOP
		HARBOR		NY BLUESTONE*	CALEDONIA









**BISCOTTI TAN** 



NY BLUESTONE

# **KALEA BAY FIREPLACE**

Perfect for entertaining or when you desire a place to retreat, relax and reconnect. Available in single-sided and see-through configurations.

	LENGTH	WIDTH	HEIGHT	LBS/PALLET	
WITHOUT TOP	87"	19½"	42"	750	
WITH TOP	91½"	24½"	43½"		

#### SINGLE SIDED KALEA BAY INCLUDES:

- 1 42" high x 84" wide with cut out
  1 42" high x 84" wide panel (no cut out)
  2 42" high x 17" wide side panel
  4 42" high structural corner units, smooth

- 1- Cast Stone top (24½" x 91½")

■ 1-48" Kalea Bay Fireplace insert with black crushed glass Non LED

#### DOUBLED SIDED KALEA BAY INCLUDES:


- 2-42" high x 84" wide with cut-out
- 2-42" high x 17" wide side panel
- 4- 42" high structural corner units, smooth
- 1- Cast Stone top (24½" x 91½")

■ 1-48" Kalea Bay Fireplace insert with black crushed glass Non LED

- Must order burner see thru conversion kits separately
- Remote available, must order part #RCAF-3TX separately
- Available in LED option
- Please order gas specific LP/NG

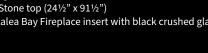
Fireplace inserts also available for custom builds in the following sizes:

#### SINGLE SIDED/DOUBLE SIDED




available with or without LED





#### MEDIA AND JEWELRY



Mined from the earth, these dark rocks contrast beautifully against a bright flame. Each rock is approximately 1" to 2" in diameter. 10lb bag / 40lb bag

Made from tumbled lava rock, these stones lend a casual elegance. Each stone is approximately 1" to 2" in diameter. 50lb bag

# CONCRETE TWIG SETS

REFLECTIVE GLASS

**BROKEN GLASSS** 

STEEL TWIG SETS

IRONWOOD LOG SETS

#### HOW MUCH MEDIA SHOULD I USE?



Choose your accents and jewelry for your fire feature.

Over time logs can accumulate soot when they are in direct contact with flame from the fire pit. This is normal and should be cleaned periodically. Logs can be cleaned by removing them from the fire pit and using a brush to remove the soot.

## ACCESSORIES





#### LUME SMOKE-LESS

Transform your ordinary paver fire pit into an extraordinary smoke-less sanctuary with the LUME, a metal smoke-less fire pit insert. Enjoy the mesmerizing dance of flames without the annoyance of smoke, and create unforgettable moments in your backyard oasis. Upgrade your outdoor experience with ease, style, and the ultimate comfort of a smoke-less ambiance.



FREESTANDIN BURNER OPTIC





21" & 26" DIAMETERS

21: LUME-MS1

26: LUME-MS2



21" & 26" DIAMETERS

21: LUME-MS1SR

26: LUME-MS2SR \*AVAILABLE LIDS MS1 & MS2SR - LIDLUME-MS-A MS1SR - LIDLUME-MS-B MS2 - LIDLUME-MS-C



24" x 24" LUME-24SQ-SS \*LID INCLUDED



 29: NES-29R
 \*AVAILABLE LIDS

 34: NES-34R
 LID-LUME-29R

 36: NES-36R
 LID-LUME-36R

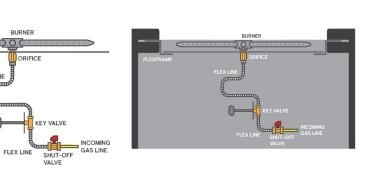
20.77 

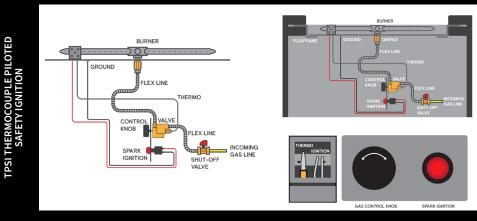
PRODUCT	FITS CUTOUT:	PRODUCT	FITS CUTOUT:
LUME-24R	27"-33"	NES-36R	36½"-39"
LUME-30R	32"-40"	LUME-MS1	231⁄2"-251⁄4"
LUME-24SQ	27"-33"	LUME-MS2	281⁄2"-301⁄4"
NES-29R	29½"-32"	LUME-MS1SR	231⁄2"-271⁄2"
NES-34R	34½"-37"	LUME-MS2SR	281⁄2"-321⁄2"

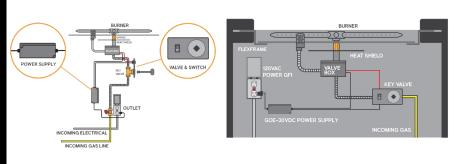
# FIRE PIT IGNITION SYSTEMS



FLEX LINE

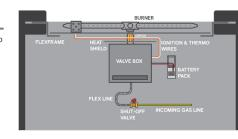






\*ALL AWS IGNITION SYSTEMS MUST BE PURCHASED GAS SPECIFIC (LIQUID PROPANE OR NATURAL GAS)

BURNER .0.C IGNITION & THERMO HEAT SHIELD WIRES ALVE BO BATTERY ACK FLEX LINE INCOMING GAS LINE SHUT-OFF VALVE



\*ALL TFS IGNITION SYSTEMS MUST BE PURCHASED GAS SPECIFIC (LIQUID PROPANE OR NATURAL GAS) ONLY AVAILABLE IN 25" SQUARE, 29" ROUND OR 34" ROUND

# GAS PIPE SIZING CHART



NOTE: The sizing charts list the specific pipe sizes required for the amount of BTU's for a new gas line installation. If you are using an exisiting gas line you must take into consideration the existing gas line capacities to ensure you will have proper pressure.

This chart is for reference only, we recommend you consult with a Licensed Plumber/Gas Fitter or NFPA54 (National Fuel Gas Code) for more details.

# **FIREGEAR WARRANTY**



TFS THERMOCOUPLE FLAME SENSE

Firegear Outdoors warrants to the end user that products will be free from material and workmanship defects that prevent safe and correct operation of the product. The warranty commences from date of sale to the end user for the following period:

ALL WARRANTIES WITHIN THIS DOCUMENT ONLY APPLY TO PRODUCTS MANUFACTURED AFTER 12/02/2019



**New York Corporate Headquarters** 612 Muncy Avenue • Lindenhurst, NY 11757 P: 631.669.0700 • F: 631.669.0711

**Nicostone by Nicolock** 200 Henry Street • Lindenhurst, NY 11757 P: 631.669.0600 • F: 631.669.8052

Albany 801 Watervliet Shaker Road • Latham, NY 12110 P: 518.888.2731 • F: 518.252.4937

New Jersey 482 Houses Corner Rd • Sparta, NJ 07871 P: 551.232.6443 • F: 973.425.5188 New Jersey Design Center 620 Cedar Swamp Road • Jackson, NJ 08527 P: 201.932.4500 • F: 732.960.9950

NPS Outdoor Living Showroom 9 Aaron Way • Sparta, NJ 07871 P: 908.482.8483

**New England** 99 Stoddard Avenue • North Haven, CT 06473 P: 203.234.2800 • F: 203.985.0381

Massachusetts 168 Mendon Street • Bellingham, MA 02019 P: 508.298.2243 • F: 508.590.7678 Maryland 8400 Progress Court • Frederick, MD 21701 P: 301.620.0100 • F: 301.620.0007

**Delaware** 1000 South Market Street • Wilmington, DE 19801 P: 302.981.0986 • F: 302.691.4500

**Virginia** 9135 Barricade Lane • Mechanicsville, VA 23116 P: 571.332.3513 • F: 571.406.1251

North Carolina 5412 US 70 • Durham, NC 27705 P: 919.885.5397

www.nicolock.com | info@nicolock.com FPT CATALOG 08.2024 | ©nicolock 2024 | all rights reserved